

Aim: Conversation

Objectives: By the end of this session, the students should be able to:

- 1. Start a conversation
- 2. Sign for greetings
- 3. Ask a Deaf person for a contact



Greetings

Show a range of ways of saying 'hello', e.g. to a friend, a stranger, someone in authority, a child





Maintaining a conversation

Show that you are interested in what the other person is saying that you are paying attention and understand what they are saying.

BOTH LEARNT BSL AT ENFIELD COLLEGE



REALLY

















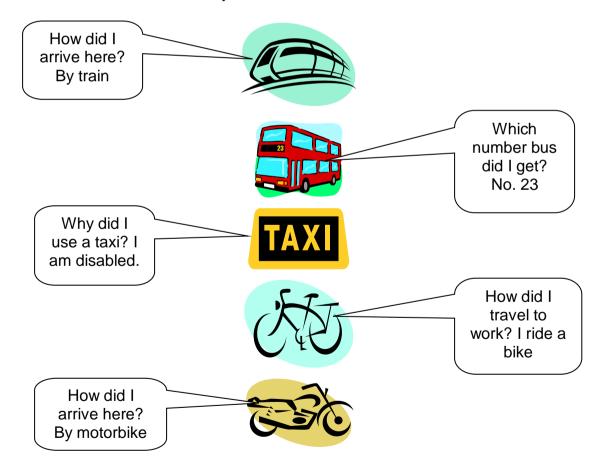




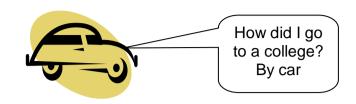


Transport with Rhetorical Questions

Facial expressions change according to the type of questions asked. A rhetorical question does not require an answer and is asked only for effect. It is shown by raised eyebrows and head tilted back.

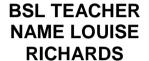








Interrupt or use other means when you don't understand what the other person is saying and you need repetition or clarification. Respond to requests for others to do the same.



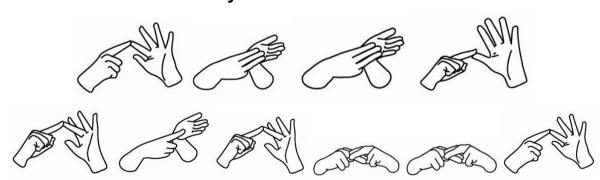


SPELL AGAIN LOUISE SECOND NAME?

Fingerspelling names with second name

Please use the appropriate fingerspelling patterns to match the lip patterns by not mouthing the individual letter, e.g. L-O-U-I-S-E.

My teacher is called:



Louise Richardson Mary Kidd Julie Butcher

Ruth Williams Shainal Vasant Alan Murray

Peter Coulman Olivia Nevile Robert Brown

Emma Iliffe Shilpa Shah Larraine Baker



Rosemary Smith John Elton Julie Denmark



How to contact a Deaf person?





Level 2 BSL Teaching Material Tips

Sheet

2

