

Sheet

#### Aim: Activities at Leisure


**Objectives:** By the end of this session, the students should be able to:

- 1. Describe everyday events and activities.
- 2. Describe activities, which took place in the past or will take place.
- 3. Order events which they do at different times during the day/week.
- 4. Explain what they are going to do/have done during the day.
- 5. Ask and answer questions about activities relating to leisure.

### Describing everyday events or activities Ask and answer questions about activities relating to leisure

Describe in some detail things that you do regularly, the places you go, what you do there



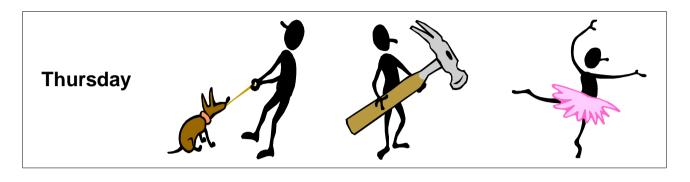


9




### Describing everyday events or activities Ask and answer questions about activities relating to leisure

Describe in some detail things that you do regularly, the places you go, what you do there












# Describe a story - Use MODIFICATION

Same handshape + different movements or facial expression = different meanings





# Stories about leisure with Multi-channel modifications & Facial Expressions





### Sheet

9

## **Multi-channel modifications Flash cards**

<u>WORD</u> :	<u>WORD</u> :
"FIDGET IN BED"	"TEASE"
<u>ACTION</u> :	<u>ACTION</u> :
(2 FINGERS TURNING OVER	(1 HAND STROKING OVER THE
FLAT HAND WITH TONGUE OUT)	OTHER HAND, TONGUE OUT)
<u>EXAMPLE</u> :	<u>EXAMPLE</u> :
(DRIVING TEST TOMORROW,	(FRIENDS BEING TEASED IN
INTERVIEW TOMORROW)	CLUB, SCHOOL, WORK)
<u>WORD</u> :	<u>WORD</u> :
"LET'S SEE WHAT HAPPEN?"	"NOT PAYING ATTENTION"
<u>ACTION</u> : (FINGER ON EYE, WITH TONGUE OUT - "TH")	<u>ACTION</u> : (TONGUE OUT, 2 HANDS IN "HANDCUFFED" POSITION, SHAKING)
<u>EXAMPLE</u> :	EXAMPLE:
HAVE A LOOK AT NEIGHBOUR'S	EXPLAIN CHILDREN WHO ARE
NEW CAR	NOT LISTENING OR WATCHING

<u>WORD</u> :	<u>WORD</u> :
"BLUFF"	"WALK OUT"
<u>ACTION</u> :	ACTION:
(FINGER ON NOSE THEN CHEST	(1 FINGER OUT OF ARCHED
WITH PUZZLED LOOK ON FACE,	HAND, MOUTHING "BUMM")
TONGUE OUT SLIGHTLY)	EXAMPLE:
<u>EXAMPLE</u> : NOT REAL PLANT, NOT REAL MONEY	STAGEFRIGHT, WAITING TOO LONG



### **Multi-channel modifications Flash cards**

<u>WORD</u> :	<u>WORD</u> :
"DISAPPEAR"	"LOVELY FOOD"
<u>ACTION</u> :	<u>ACTION</u> :
(SIGN FOR "TWINS", AND	(THUMB & 1 <sup>ST</sup> FINGER, POUTING
MOUTHING FOR "THUMM")	YOUR LIP)
<u>EXAMPLE</u> :	<u>EXAMPLE</u> :
CHILDREN PLAY OUTSIDE,	RESTURANT, BIRTHDAY CAKE,
"THUMM")	CHOCOLATE
<u>WORD</u> :	<u>WORD</u> :
"HAVE TO"	"AT LAST"
ACTION: (4 FINGERS ON CHIN, MOUTHING - "MMM")	<u>ACTION</u> : (SIGN FOR GOOD THEN TWISTED DOWN, PUFFING YOUR CHEEKS)
<u>EXAMPLE</u> :	EXAMPLE:
OVERTIME, COOK DINNER,	AEROPLANE, LONG WAY,
SHOPPING	ARRIVED AT LAST

WORD: WORD: "CAN'T BE BOTHERED" "RUN FAST" **ACTION: ACTION:** (THUMB & FINGER JOINED (1 HAND TURNED OVER FROM TOGETHER AWAY FROM FACE, OTHER HAND, USING LAZY FACIAL EXPRESSION) MOUTHING "OOOMMM") **EXAMPLE: EXAMPLE: BEING FIRST IN SPORTS!** DOING HOMEWORK



## **Multi-channel modifications Flash cards**

<u>WORD</u> : "CAREFUL, RISKY"	<u>WORD</u> : "END OF THE ROAD"
<u>ACTION</u> : (THUMB & FINGER ON THOAT, AND MOUTHING FOR "OOOOO")	<u>ACTION</u> : (FIST TO PALM OF THE HAND, MOUTHING FOR "BUMP")
<u>EXAMPLE</u> : CARRY NEW BABY, HOLDING FRAGILE GLASS DISH	<u>EXAMPLE</u> : DRIVE TO THE END OF ROAD
WORD: "COLD"	<u>WORD</u> : "IGNORE"
ACTION:	ACTION:

ACTION: (SET OF FINGERS LIKE TEETH, CLATTERING YOUR TEETH)

EXAMPLE:

ACTION: (FINGER OUT OF EAR, WITH TONGUE OUT - "TH")

EXAMPLE: WAITING FOR BUS, SHIVERING

EXAMPLE: BEEN WARNED BUT IGNORED

<u>WORD</u> :	<u>WORD</u> :
"SERVE YOU RIGHT"	"NERVOUS"
<u>ACTION</u> :	ACTION:
(2 FLAT HANDS FORWARD FROM	(FINGER BEATING ON HEART,
CHEST, WITH POUTED LIP)	MOUTHING FOR "PUMP" OVER
EXAMPLE:	AGAIN AND AGAIN)
AFTER BEING TEASED, THEY	<u>EXAMPLE</u> :
GET THE TASTE OF THEIR OWN	DRIVING NEW CAR, 1 <sup>ST</sup> DAY JOB,
MEDICINE!	DENTIST



## **Multi-channel modifications Flash cards**

<u>WORD</u> :	<u>WORD</u> :
"NOT YET"	"NOTHING"
<u>ACTION</u> :	<u>ACTION</u> :
(2 FISTED HANDS, SHAKING, AND	(WIPE MOUTH WITH FLAT HAND
MOUTHING FOR "SHHHH")	AND MOUTHING FOR "POOOO")
<u>EXAMPLE</u> :	<u>EXAMPLE</u> :
TRAIN COMING? NOT YET	PEN, CAR, MONEY. "POOOO"

<u>WORD</u> :	<u>WORD</u> :
"LONG TIME NO SEE"	"DON'T FEEL LIKE DOING IT"
<u>ACTION</u> :	<u>ACTION</u> :
(NOUGHT SIGN WITH FINGERS &	(THUMB FROM CHEST,
THUMBS POUTING YOUR LIP)	MOUTHING FOR "VEEE")
<u>EXAMPLE</u> : DID NOT SEE FRIEND FOR AGES	<u>EXAMPLE</u> : CLEANING CAR "VEEE", WALKING "VEEE"

<u>WORD</u> :	<u>WORD</u> :
"TAKE IT EASIER"	"TROUBLE"
ACTION: (SIGN FOR WORSHIP WITH RELAXED FACIAL EXPRESSION ) EXAMPLE: DON'T WORK TOO HARD AT HOME OR OFFICE	ACTION: (TAPPING ON THE TOP OF THE HAND WITH WARNING EXPRESSION ON FACE) EXAMPLE: ARRIVE WORK LATE, CHILDREN NOT BEHAVING